CD100M Dri-Prime[®] Pump

The Godwin Dri-Prime CD100M pump is an extremely powerful yet compact pump with flow capabilities to 225 m³/hr and discharge heads to 37 metres.

The CD100M features the unique Godwin high pressure liquid bath mechanical seal design. This allows for dry running for prolonged periods while automatically priming and repriming. Able to perform in the toughest conditions, the CD100M can handle solids up to 45 mm in diameter. This makes it an extremely effective pump, suitable for both slurry and clean water applications. The powerful CD100M has proven itself a pump of choice for sewer bypass, general dewatering and many other applications.



Features and Benefits

- Fully automatic priming from dry to 8.5 metres suction lift.
- Godwin Dri-Prime is a continuously operated Venturi air ejector priming device which requires no periodic adjustment or control.
- Extensive application flexibility. It will handle sewage, slurries and liquids with solids up to 45 mm in diameter.
- Dry-running high pressure liquid bath mechanical seal, with high abrasion resistant silicon carbide faces.
- A Close-coupled centrifugal pump with Godwin Dri-Prime system mounted to a diesel engine or electric drive.
- All cast iron construction (stainless steel construction option available) with cast steel impeller.
- Also available as Hush-Pac, bareshaft pumpend or highway trailer.
- Standard build engines; Perkins 403D-15. Other engine options are available.

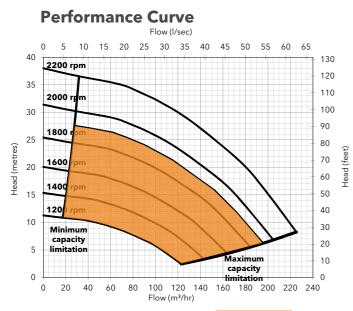
Specifications

Suction connection	100 mm (4'' BS10 Table 'D')	
Delivery connection	100 mm (4'' BS10 Table 'D')	
Max capacity	225 m³/hr	
Max Solids handling	45 mm	
Max Impeller diameter	230 mm	
Max operating temperature	80 °C *	
Max pressure	3.7 bar	
Max suction pressure	2.8 bar	
Max casing pressure	5.6 bar	
Max operating speed	2200 rpm	

* Please contact our office for applications in excess of 80°C.



Please contact the factory or office for further details. A typical picture of the pump is shown. All information is approximate and for general guidance only.



Engine option 1

Price list ref - CD100M-01-DBO-002

Perkins, 403D-15, 16.5 kW @ 2000 rpm

Impeller diameter 220 mm

Pump Speed 2000 rpm

Suction Lift Table

Total	Total Delivery Head (metres)				
Suction Head	3	9	12	16	19
(metres)	Output (m³/hr)				
3.0	189	172	156	133	108
4.6	178	161	144	122	89
6.1	139	131	122	106	78
7.6	89	83	78	67	44

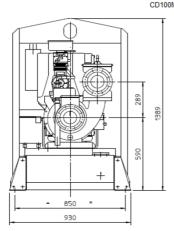
Fuel capacity (Full) 170 litres, (Usable) 140 litres

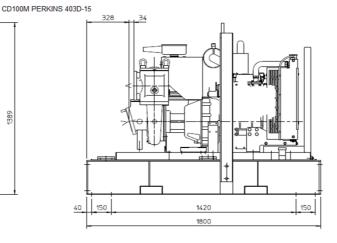
Fuel consumption @ 1800 rpm 3.8 litres/hour

Weight: (Dry) 885 kg, (Wet) 1,050 kg

Dimensions: (L) 1,800 x (W) 930 x (H) 1,389 mm

Performance data provided in tables is based on water tests at sea level and 20°C ambient. All information is approximate and for general guidance only. Please contact the factory or office for further details.







Xylem Dewatering Solutions UK Ltd Quenington, Cirencester Gloucestershire GL7 5BX, England Tel: +44 (0)1285 750271 Fax: +44 (0)1285 750352



Reference number : 95-1007-1000 Date of issue : 17 November 2015 Issue : 11

certificate N° 1027

www.godwinpumps.com

© 2012 Xylem, Inc. All rights reserved. Godwin is a trademark of Xylem Dewatering Solutions, Inc., a wholly-owned subsidiary of Xylem Inc. Specifications and illustrations are subject to revision without notice. Xylem makes no representation regarding the completeness or accuracy of this information and is not liable for any direct or indirect damages arising from or relating to this information or its use.

Materials

Pump casing & suction cover	Cast iron BS EN 1561 - 1997
Wearplates	Cast iron BS EN 1561 - 1997
Pump Shaft	Carbon steel BS 970 - 1991 817M40T
Impeller	Cast Steel BS3100 A5 Hardness to 200 HB Brinell
Non-return Valve body	Cast iron BS EN 1561 - 1997
Mechanical Seal Faces	Silicon carbide vs silicon carbide